

Matrix Mini Floodlight 2813P/HPRCOB

Floodlights - Floodlight with Lens L. 1030 - Remote driver 24Vdc

Rev. 26/09/2023












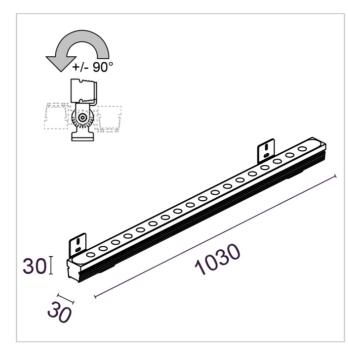


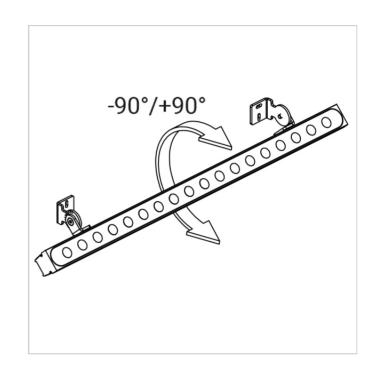




Adjustable linear luminaire, suitable for wall, ceiling or ground installation as a stand-alone floodlight. Equipped with secondary optics for different types of light distribution, this Matrix version is particularly suited for the oblique illumination of building façades, to highlight their texture or accentuate the architectural details of historical buildings. Lamp with passive circuit, therefore dimmable with all systems.







FIXTURE SPECIFICATIONS

ASSEMBLY / USAGE

Wall, ceiling and stand installation

PROTECTION

IP 67 - IK 08

BODY

Extruded aluminium alloy

вох

NA

FRAME

All glass

SCREEN

Tempered extra-clear glass 4mm with silkscreen printing

SEALS

Standard Silicone rubber glue Tx-40°/+180°C

SCREWS

Stainless steel A2

PAINT / FINISHING

Anti-corrosive UV stabilised polyester powder

SIZES

H 30 x L 1030 x W 30

ELECTRICAL SPECIFICATIONS

POWER SUPPLY

24Vdc

DRIVER

Remote Driver 24Vdc NOT INCLUDED

DRIVER CURRENT

N.A.

CONTROL

Remote DALI dimmable

ABSORBED POWER

16W

SOURCE

LED

SOURCE FLUX

1800 lm

FIXTURE SOURCE

1479 lm

APPARENT EFFICIENCY

82 %

INSULATION CLASS

|||

CCT LED

2700K

CRI

>80

STEP MACADAM

3

LIFE TIME TM-21

L80B10 80000h Ta 25°C

PHOTOBIOLOGICAL RISK

RG1

OPTIK DISTRIBUTION

Silk printed clear glass LTF>90°

BEAM OPENING

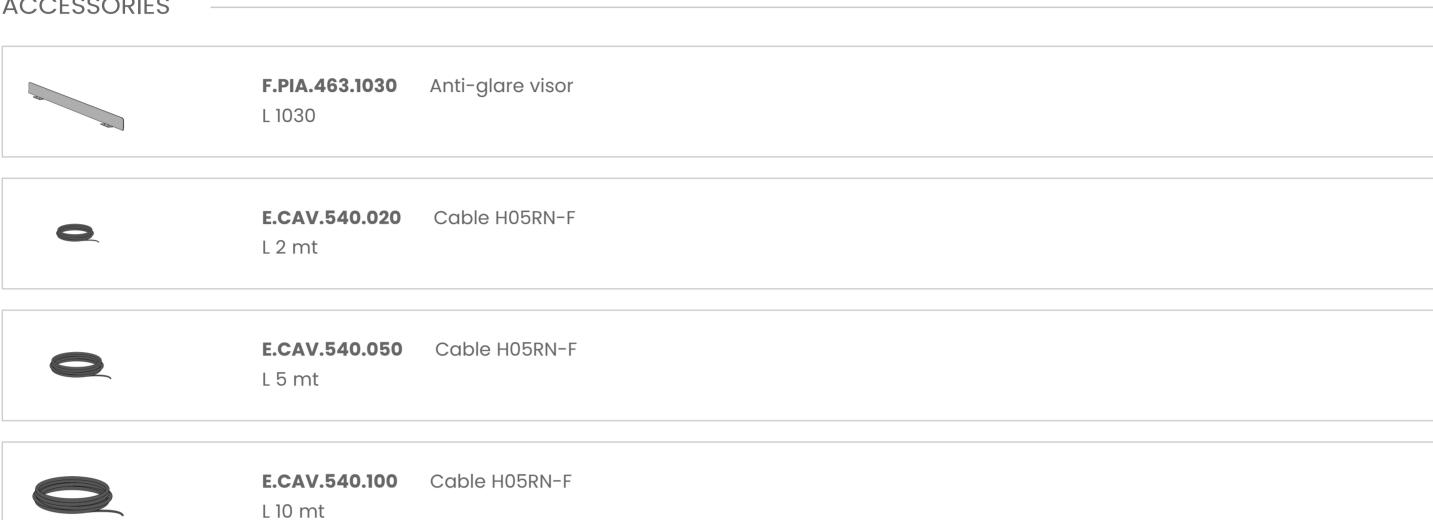
Adjustable/Oval 20°x40°

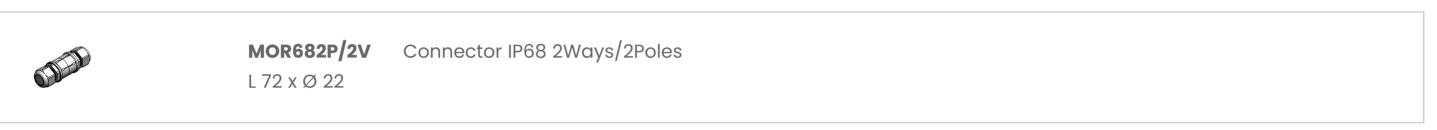
COLORS

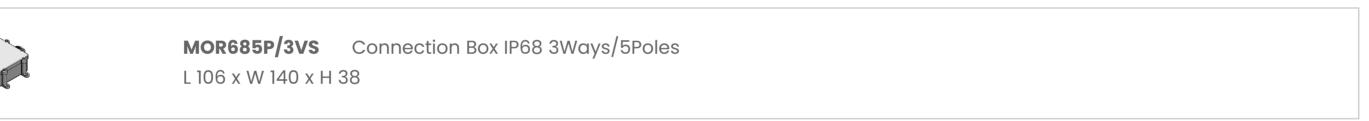


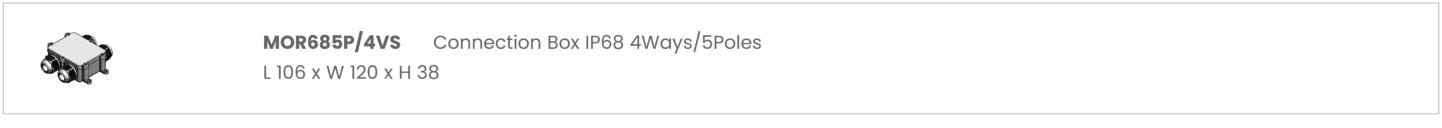
AcquaStop System Integrated. AcquaStop is a special process inside the product which, through different phases of resination, creates a real barrier, sealing the fixture in a definitive way and preventing the development of condensation inside it.

ACCESSORIES









24Vdc 多

24Vdc	E.TRA.632 Driver 70W 24Vdc IP20 - ON/OFF L 124 x W 80 x H 22 - 1 Driver for 1-4 Lamps

E.TRA.633 Driver 100W 24Vdc IP67 - DALI L 175 x W 63 x H 36 - 1 Driver for 1-5 Lamps	
--	--

E.TRA.577 Driver 25W 24Vdc IP67 - ON/OFF L 14 8x W 40 x H 32 - 1 Driver for 1 Lamp	
---	--

24Vdc	E.TRA.579 Driver 100W 24Vdc IP67 - ON/OFF L 140 x W 63 x H 32 - 1 Driver for 2-5 Lamps	



HUB.24V.001.ND Hub 70W 24Vdc IP66 - ON/OFF L 235 x W 200 x H 92 - 1 Hub for 1-4 Lamps



HUB.24V.001.DA2 Hub 70W 24Vdc IP66 - DALI-2 L 235 x W 200 x H 92 - 1 Hub for 1-4 Lamps



HUB.24V.001.CA Hub 70W 24Vdc IP66 - CASAMBI L 235 x W 200 x H 92 - 1 Hub for 1-4 Lamps