

# Matrix Mini Floodlight 2813P/NPRCWB

Floodlights - Floodlight with Lens L. 1030 - Remote driver 24Vdc

Rev. 26/09/2023












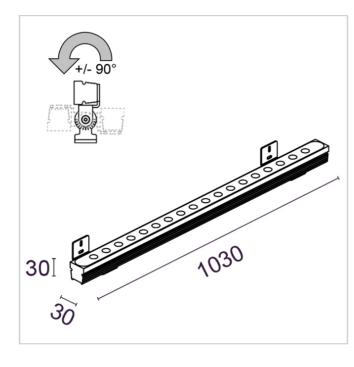


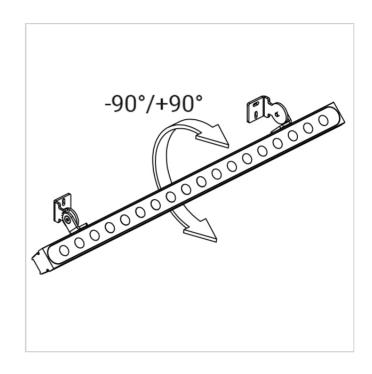




Adjustable linear luminaire, suitable for wall, ceiling or ground installation as a stand-alone floodlight. Equipped with secondary optics for different types of light distribution, this Matrix version is particularly suited for the oblique illumination of building façades, to highlight their texture or accentuate the architectural details of historical buildings. Lamp with passive circuit, therefore dimmable with all systems.







### FIXTURE SPECIFICATIONS

### ASSEMBLY / USAGE

Wall, ceiling and stand installation

### PROTECTION

IP 67 - IK 08

### **BODY**

Extruded aluminium alloy

### вох

NA

### FRAME

All glass

### SCREEN

Tempered extra-clear glass 4mm with silkscreen printing

### SEALS

Standard Silicone rubber glue Tx-40°/+180°C

### **SCREWS**

Stainless steel A2

### PAINT / FINISHING

Anti-corrosive UV stabilised polyester powder

### **SIZES**

H 30 x L 1030 x W 30

### **ELECTRICAL SPECIFICATIONS**

### **POWER SUPPLY**

24Vdc

### DRIVER

Remote Driver 24Vdc NOT INCLUDED

### **DRIVER CURRENT**

N.A.

### CONTROL

Remote DALI dimmable

### ABSORBED POWER

16W

### SOURCE

LED

### SOURCE FLUX

1940 lm

### **FIXTURE SOURCE**

1678 lm

### APPARENT EFFICIENCY

86 %

### INSULATION CLASS

|||

### CCT LED

4000K

### CRI

>80

## STEP MACADAM

3

### LIFE TIME TM-21

L80B10 80000h Ta 25°C

### PHOTOBIOLOGICAL RISK

RG1

### **OPTIK DISTRIBUTION**

Silk printed clear glass LTF>90°

### **BEAM OPENING**

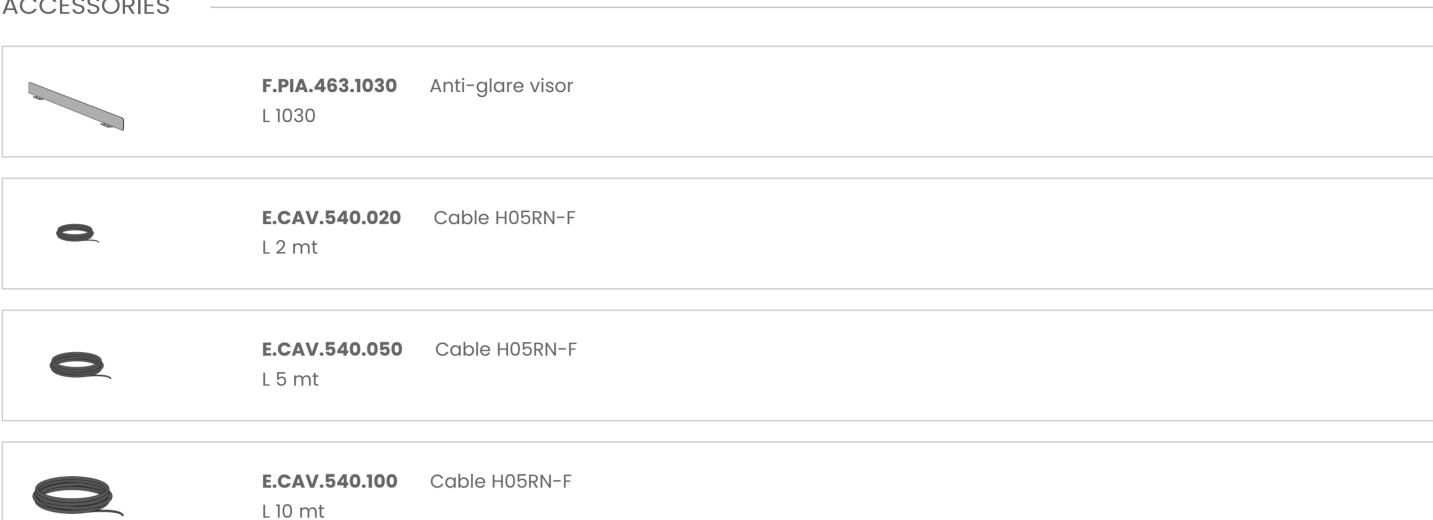
Adjustable/Wide Flood 45°

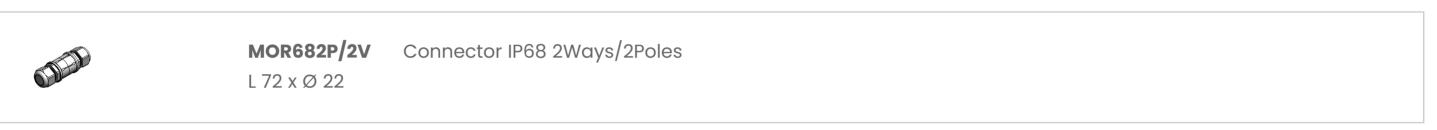
### **COLORS**

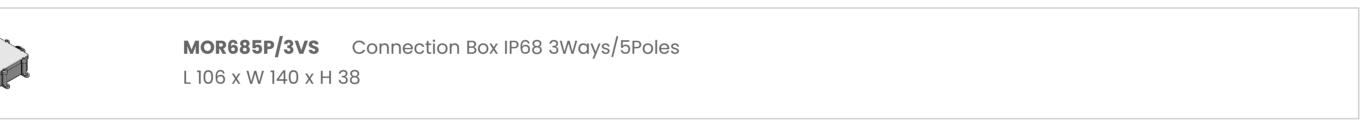


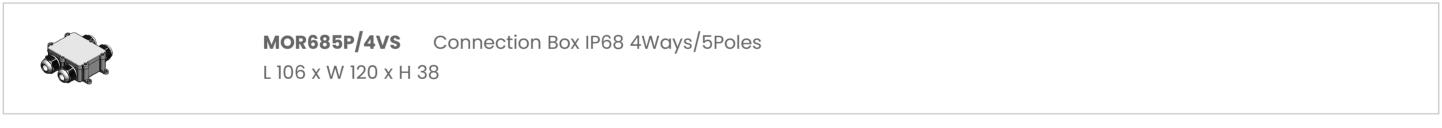
AcquaStop System Integrated. AcquaStop is a special process inside the product which, through different phases of resination, creates a real barrier, sealing the fixture in a definitive way and preventing the development of condensation inside it.

### **ACCESSORIES**









24Vdc 多
------------

24Vdc	<b>E.TRA.632</b> Driver 70W 24Vdc IP20 - ON/OFF L 124 x W 80 x H 22 - 1 Driver for 1-4 Lamps

E.TRA.633 Driver 100W 24Vdc IP67 - DALI L 175 x W 63 x H 36 - 1 Driver for 1-5 Lamps	
--	--

E.TRA.577 Driver 25W 24Vdc IP67 - ON/OFF  L 14 8x W 40 x H 32 - 1 Driver for 1 Lamp	
---	--

24Vdc	<b>E.TRA.579</b> Driver 100W 24Vdc IP67 - ON/OFF L 140 x W 63 x H 32 - 1 Driver for 2-5 Lamps	



**HUB.24V.001.ND** Hub 70W 24Vdc IP66 - ON/OFF L 235 x W 200 x H 92 - 1 Hub for 1-4 Lamps



**HUB.24V.001.DA2** Hub 70W 24Vdc IP66 - DALI-2 L 235 x W 200 x H 92 - 1 Hub for 1-4 Lamps



**HUB.24V.001.CA** Hub 70W 24Vdc IP66 - CASAMBI L 235 x W 200 x H 92 - 1 Hub for 1-4 Lamps